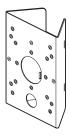
### 1. Accessories & Dimension

■ Please check if all the camera and accessories are included in the package.



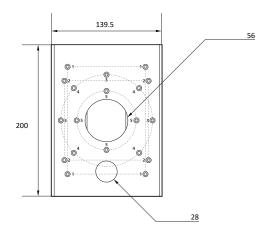
# Pole Mount Bracket Manual

## Wall / Junction Bracket

### **Quick Manual**

Ver. 1.2 / 2021.08

Before installing and using the Camera, please read this manual carefully. Be sure to keep it handy for future reference.



MOUNT POINT 1 102mm x 142mm MOUNT POINT 2 105mm x 110mm MOUNT POINT 3, 4 ø121mm MOUNT POINT 5 ø78mm

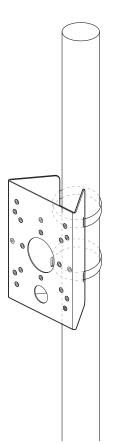




Mount Screw 4ea



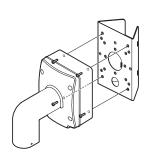
### 2. Installation



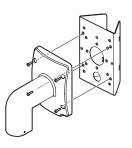
- 1 Mount the camera to the Pole Bracket.
- 2 After attaching the camera, fix it to the pole using a steel band.
- 3 Tighten and secure with a + screw -driver to finish.



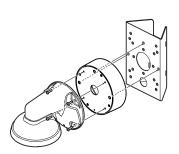
MOUNT POINT 1
PTZ Wall Junction Bracket



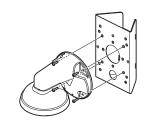
MOUNT POINT 2 Multi Sensor Wall Bracket



MOUNT POINT 3
Dome Camarea Wall Bracket &
Wall Junction Bracket



MOUNT POINT 4
Dome Camarea Wall Bracket



MOUNT POINT 5
Bullet Junction Bracket

